



Leading Energy Transition for a Sustainable Future

Investor Presentation

24/05/2024

Disclaimer



By attending the meeting where this presentation is made, or by reading the presentation slides, you agree to be bound by the following limitations:

- This document has been prepared for information purposes only and is not an offer or invitation or recommendation to buy or sell any securities of Power Grid Corporation of India Limited (the "Company"), nor shall part, or all, of this document form the basis of, or be relied on in connection with, any contract or investment decision in relation to any securities of the Company.
- The information in this document is being provided by the Company and is subject to change without notice. The Company relies on information obtained from sources believed to be reliable but does not guarantee its accuracy or completeness.
- This document contains statements about future events and expectations that are forward-looking statements. These statements typically contain words such as "expects" and "anticipates" and words of similar import. Any statement in this document that is not a statement of historical fact is a forward-looking statement that involves known and unknown risks, uncertainties and other factors which may cause our actual results, performance or achievements to be materially different from any future results, performance or achievements expressed or implied by such forward-looking statements. None of the future projections, expectations, estimates or prospects in this document should be taken as forecasts or promises nor should they be taken as implying any indication, assurance or guarantee that the assumptions on which such future projections, expectations, estimates or prospects have been prepared are correct or exhaustive or, in the case of the assumptions, fully stated in the document. The Company assumes no obligations to update the forward-looking statements contained herein to reflect actual results, changes in assumptions or changes in factors affecting these statements.
- You acknowledge that you will be solely responsible for your own assessment of the market and the market position of the Company and that you will conduct your own analysis and be solely responsible for forming your own view of the potential future performance of the business of the Company.
- Neither the delivery of this document nor any further discussions of the Company with any of the recipients shall, under any circumstances, create any implication that there has been no change in the affairs of the Company since that date.
- Annual Accounts for FY 2023-24 are to be approved by the shareholders.

Performance Highlights





Major Highlights

Performance Highlights

Growth Outlook

Awards

POWERGRID Overview



India's largest power transmission company

A "Maharatna' CPSE

3rd Rank Profit Making CPSE¹

> ₹3 lakh Cr Market Cap²

Pan India Transmission Network

4,000 MW

Cross Border Interconnection with neighbouring countries

23 countries Global Footprints 47 Subsidiaries

12 Joint Ventures

04 Associates **Credit Rating**

International (At par with Sovereign)

Standard & Poor's:BBB-Fitch:BBB-Moody's:Baa3Domestic

Domestic	
CRISIL:	AAA
ICRA:	AAA
CARE:	AAA

POWERGRID Overview



Transmission Assets spread across India



Transmitting 45% of India's Power

18	62	167	20	63	>2,90,000	>3,800
HVDC	765kV	400kV	SVC/	GIS	Transmission	Transformers
substations	Substations	Substations	STATCOMS	Substations	Towers	and Reactors

Major Highlights



Successful bidder for 13 ISTS TBCB projects in FY24

- Bidar Transmission Limited
- Sikar Khetri Transmission Limited
- Koppal II Gadag II Transmission Limited
- Vataman Transmission Limited
- Neemrana II Bareilly Transmission Limited
- Bikaner III Neemrana Transmission Limited
- Ramgarh II Transmission Limited
- Beawar Dausa Transmission Limited
- Bhadla III Transmission Limited
- Ananthapuram Kurnool Transmission Limited
- Rajasthan REZ Phase IV (Part 2: 5.5 GW) (Jaisalmer/ Barmer Complex): Part E
- Rajasthan REZ Phase IV (Part 2: 5.5 GW) (Jaisalmer/ Barmer Complex): Part C
- Khavda area of Gujarat under Phase IV (Part 2: 7 GW) Part E2

65% in terms of NCT Cost

64% in terms of Annual Tariff

Major Highlights



- Cabinet approved Green Energy Corridor (GEC) Ph-II ISTS 13GW RE Project in Ladakh.
- MoU signing with RVPNL, Rajasthan for formation of 74:26 JV company for Intra state Transmission projects.
- Successful completion of 05 nos TBCB projects.
- Signed supplementary agreement with Ladakh Power Development Department (LPDD) for implementation of "Border area works of Ladakh UT" sanctioned under RDSS scheme.
- Granted Patent for "Thermal Energy Storage (TES) based Air Conditioning System and A Method to Manufacture the Same".
- ISO 55001:2014 Asset Management System Certification
- Certified by Bureau of Indian Standards (BIS) for implementation of Anti-Bribery Management System (ISO 37001:2016).



Operational Performance

Financial Performance

Other Businesses

Commercial Performance



Added

19,720 MVA Transformation capacity

06 Nos Sub-station

4,036 ckm Transmission line

Successfully Commissioned

- POWERGRID Ramgarh Transmission Limited
- POWERGRID Bikaner Transmission System Limited
- POWERGRID Meerut Simbhavali Transmission Limited
- POWERGRID Neemuch Transmission System Limited
- POWERGRID Gomti Yamuna Transmission Limited



Successfully Commissioned

Major Transmission lines

400 kV 2xD/C Bikaner-II SEZ - Khetri

400 kV D/C Lower Subhansiri - Biswanath Chariyali -II

400 kV 2xD/C Khetri-Bhiwadi

400 kV D/C Muradnagar-II – Simbhawali

400 kV D/C Neemuch-Mandsaur

400 kV D/C Neemuch-Chhitorgarh

400 kV D/C (Q) Sitamarhi – Dhalkebar

400 kV D/C Fatehgarh-III (Ramgarh-II)-Jaisalmer-II

Sub-station

765/400/220kV Meerut GIS SS

400/220 kV Fatehgarh-III (Ramgarh-II) S/S

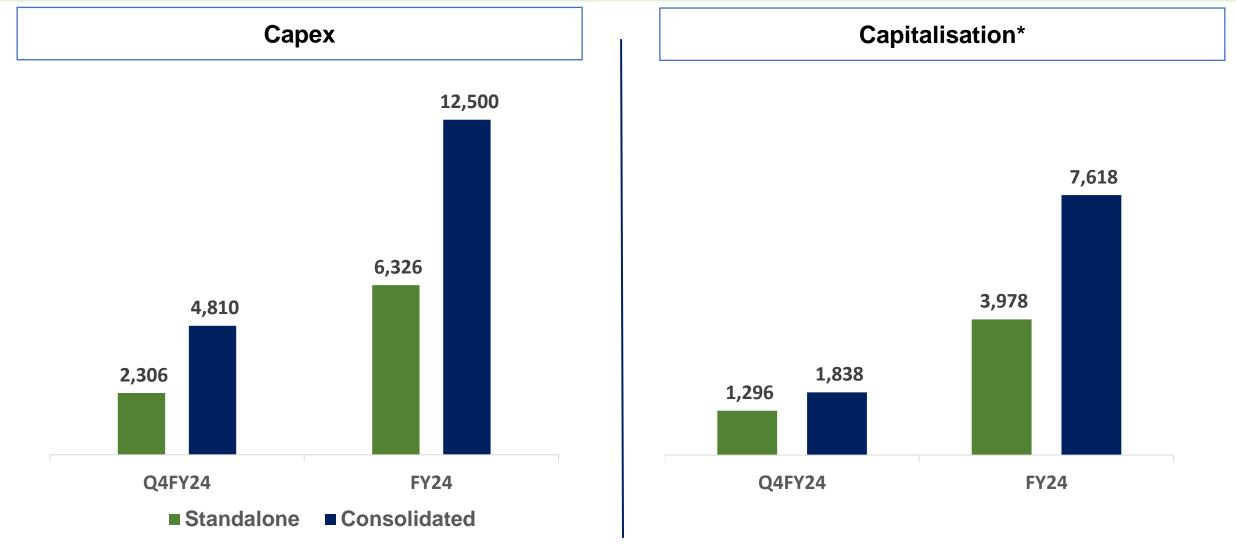
400/220 kV, Bikaner-II S/S

400/220/132 kV Simbhavali GIS S/S

400/220/132 kV GIS, Mohanlalganj S/S

400/220 kV Neemuch S/S



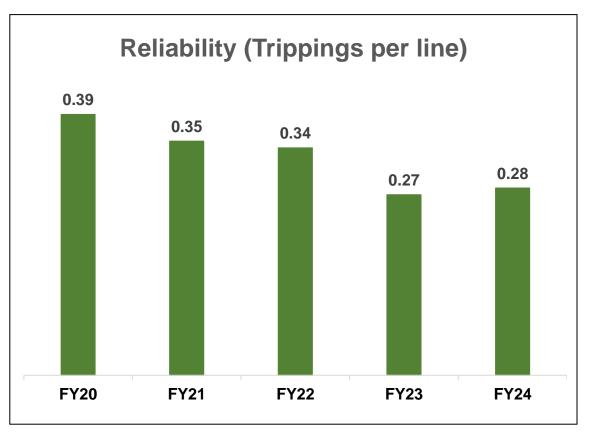


Operational Performance



Consistent Track Record





Adoption of Latest Technology



Innovative technologie	s adopted to increase efficiency
Intelligent Inspection in POWERGRID	Drone Patrolling of Transmission Lines
Reliability Centered Maintenance	Development of UDAAN (Unique Digital Analysis of Assets & Network)
Remote operation of substations	Asset Management through AI in Transmission (AMRIT)
POWERGRID Asset Life Management System (PALMS)	Centre of Excellence (CoE) – Control & Protection
Digital Substations	POWERGRID Digital Application for Routine Patrolling & Assessment of Network (PG-DARPAN)

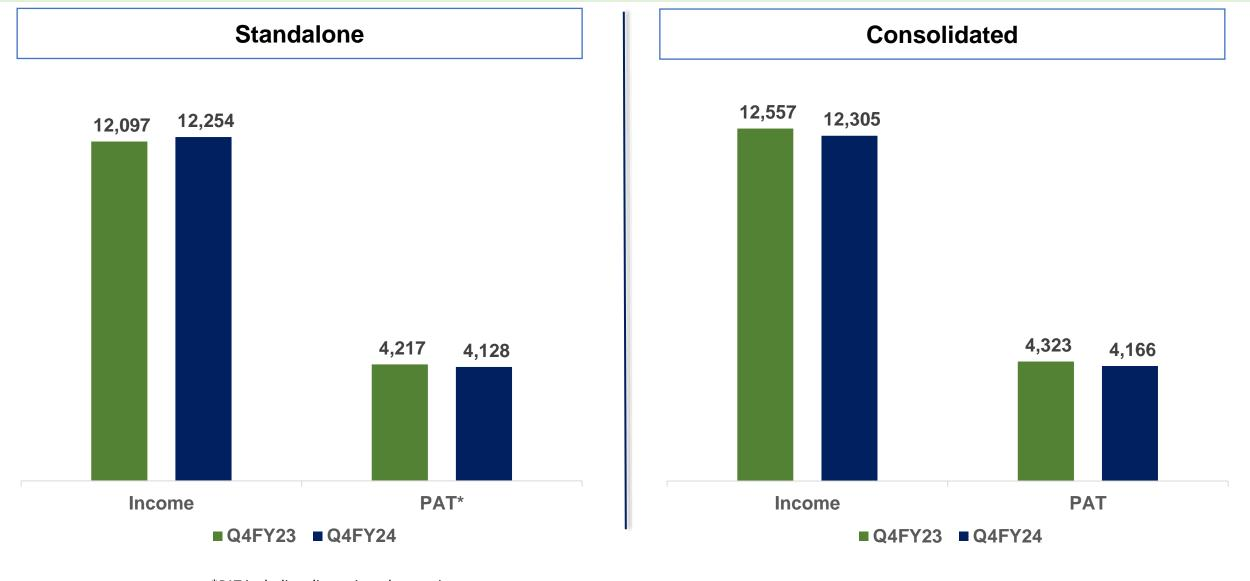
Digitization of data

Digitalization of processes

Digital transformation

Financial Performance-Q4FY24

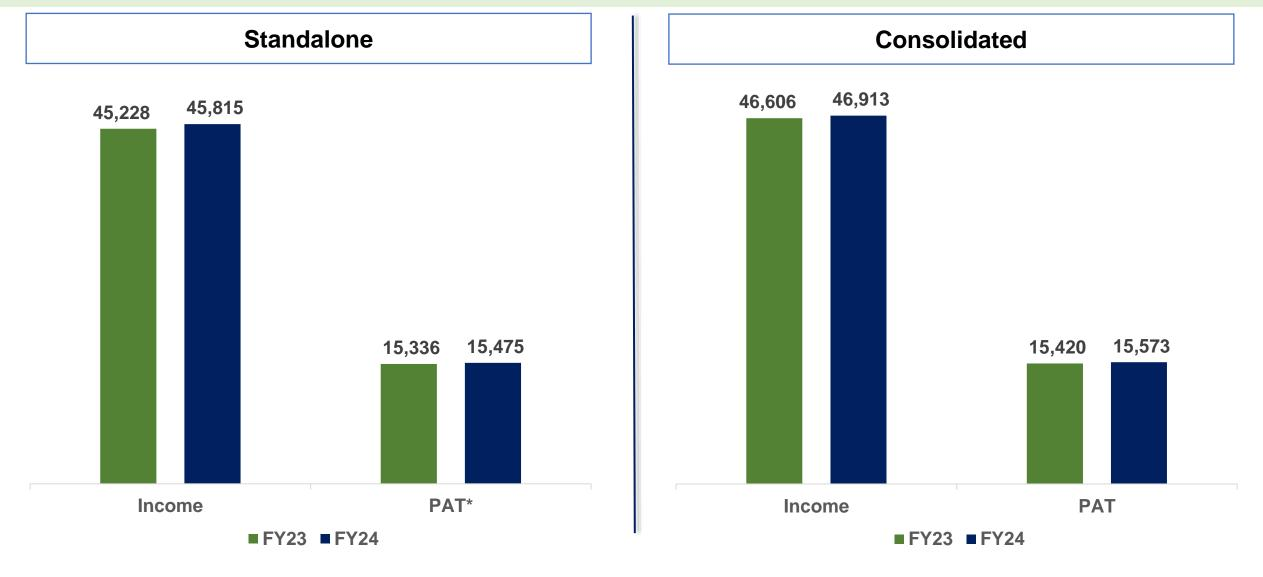




(₹ in crore) *PAT including discontinued operations # Income excluding from discontinued operations

Financial Performance-FY24





(₹ in crore) *PAT including discontinued operations # Income excluding from discontinued operations

Financial Performance



FY23

42,127

509

2,592

45,228

39,567

12,858

8,637

2,947

15,125

15,336

211

5,661

15,475

(2)

4,217

Growth

(%)

(1)

2

32

1

2

1

(2)

5

4

2

1

	Description	Q4FY24	Q4FY23	Growth (%)	FY24
e	Income				
S	- Transmission Charges	10,890	11,352	(4)	41,873
Т	- Consultancy Services	161	(24)		518
Α	- Other Income	1,203	770	56	3,424
	Total Income	12,254	12,098	1	45,815
Ν	Operating Expenses	1,896	1,572	21	5,770
D A	(including movement in regulatory deferral balance other than DTA for DTL	_)			
	EBITDA-Gross Margin	10,358	10,526	(2)	40,045
L	Depreciation	3,116	3,193	(2)	12,558
Ο	Interest	2,217	2,277	(3)	9,032
Ν	Tax (Net of DTA for DTL)	897	889	1	3,077
E	PAT- Continuing Operations	4,128	4,167	(1)	15,378
	PAT- Discontinued Operations*	-	50		97

4,128

* Telecom business hived off from 01.10.2023

Profit After Tax

Financial Performance



С	Description	Q4FY24	Q4FY23	Growth (%)	FY24	FY23	Growth (%)
	Income						
0	- Transmission Charges	11,568	12,130	(5)	44,468	44,438	
Ν	 Consultancy Services 	182	(34)	-	553	436	27
S	- Telecom	228	189	21	822	729	13
	- Other Income	327	272	20	1,070	1,003	7
0	Total Income	12,305	12,557	(2)	46,913	46,606	1
L	Operating Expenses						
I	(including movement in regulatory deferral balance other than DA for DTL)	1,867	1,673	12	6,074	6,089	
D A	Share of Net Profits of investments accounted for using Equity Method	62	(53)	-	(20)	(82)	-
	EBITDA-Gross Margin	10,500	10,831	(3)	40,819	40,435	1
Т	Depreciation	3,259	3,314	(2)	13,095	13,333	(2)
Ε	Interest	2,124	2,241	(5)	8,758	8,564	2
D	Tax (Net of DA for DTL)	951	953	-	3,393	3,118	-
	Profit After Tax	4,166	4,323	(4)	15,573	15,420	1

(₹ in crore)

Financial Performance



Description	Standalone		Consol	idated
	as on 31.03.24	as on 31.03.23	as on 31.03.24	as on 31.03.23
Gross Fixed Assets (₹ crore)	2,58,807	2,55,824	2,75,991	2,70,108
Capital Work-in-Progress (₹ crore)	10,036	8,078	19,468	14,752
Long term Debt (₹ crore)	1,20,755	1,25,895	1,20,755	1,25,895
Net Worth (₹ crore)	86,867	82,844	87,145	83,026
Earning Per Share (₹)#	16.64	16.49	16.74	16.58
Book Value per Share (₹) #	93.40	89.07	93.70	89.27
Key Financial Ratios				
Debt : Equity	59:41	61:39	59:41	61:39
Return on Net Worth(%)	17.81	18.51	17.87	18.57

Other Key Financial Information



Description	FY24	FY23
Income for previous periods (Consol.)	826	1,597
Int. on differential tariff*	966	1,161
Int. from Subsidiaries & JVs*	1,459	1,116
Surcharge (Consol.)	146	182
Incentive (Consol.)	573	544
Dividend from JVs*	68	78
Dividend from Subsidiaries*	891	482
Dividend from Associates/Others*	79	112
CSR Expenses*	312	322
FERV (Gross Block)	191	1,587
Equity in TBCB- Operational*	3,809	3,506
Equity in TBCB- U/ Constn.*	598	316
Short Term Loan	2,694	2,623

₹11.25 dividend per equity share declared for FY24

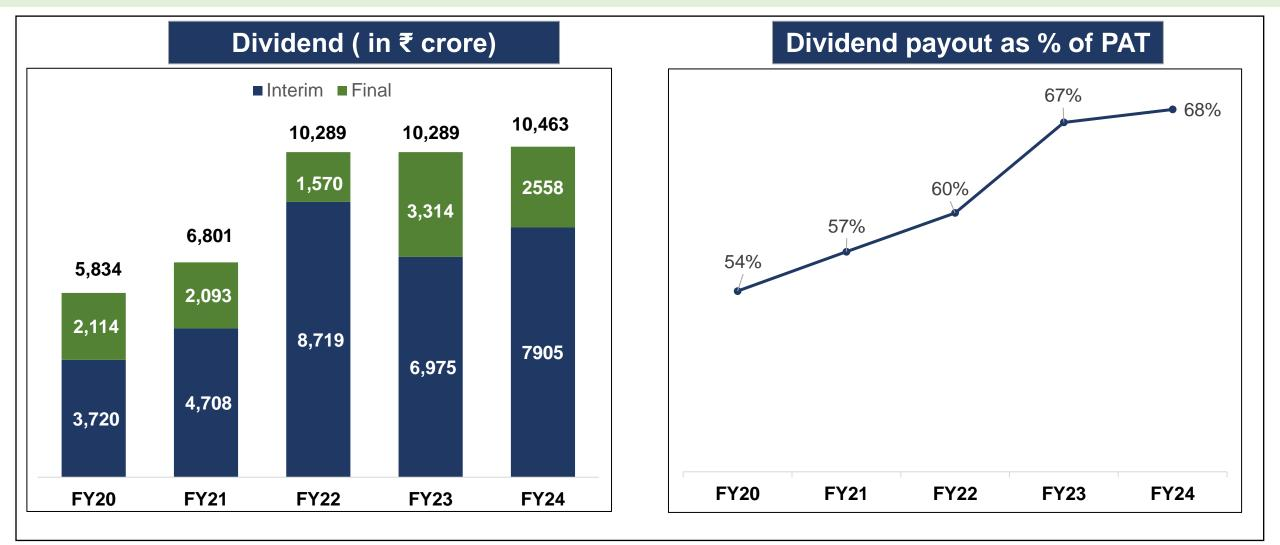
> Average Cost of Borrowing* 7.73% in FY24

> > * On Standalone basis

(₹ in crore) * On Standalone basis

Return to Shareholders



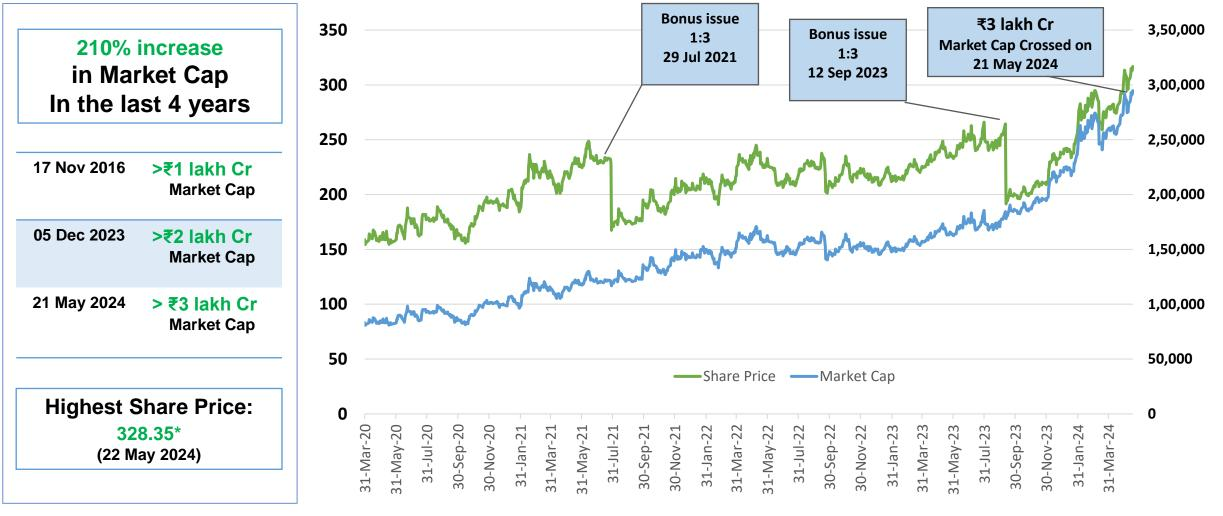


Final dividend for FY 2024 - subject to approval of shareholders

Return to Shareholders



Maximizing shareholder value on a sustainable basis

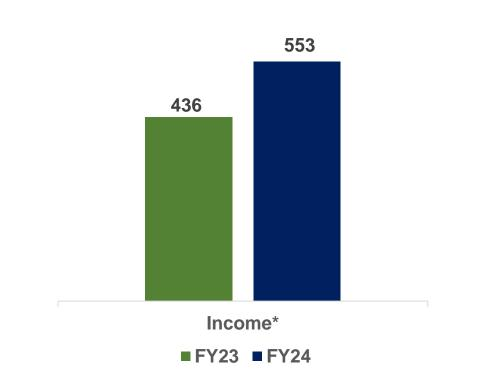


* Source BSE

Consultancy Performance



Consultancy services to Domestic and International clients.

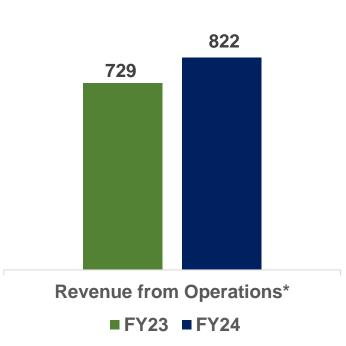


09 New International assignments 19 Ongoing International assignments 21 New Domestic assignments 79 Ongoing Domestic assignments

MoU signed with UPPTCL for providing consultancy services for establishment of "**State Transmission Agreement Management System (STAMS)**" for remote operation of 332 nos. EHV substations of UPPTCL

Telecom Performance





121

New Customers added

₹ 870 crore Multiple year orders received

3000 locations Pan India Network

>1,00,000 kms Network route

100% Backbone availability

Business Segments

- Leased Lines
- MPLS-VPN
- Data services
- Infrastructure services

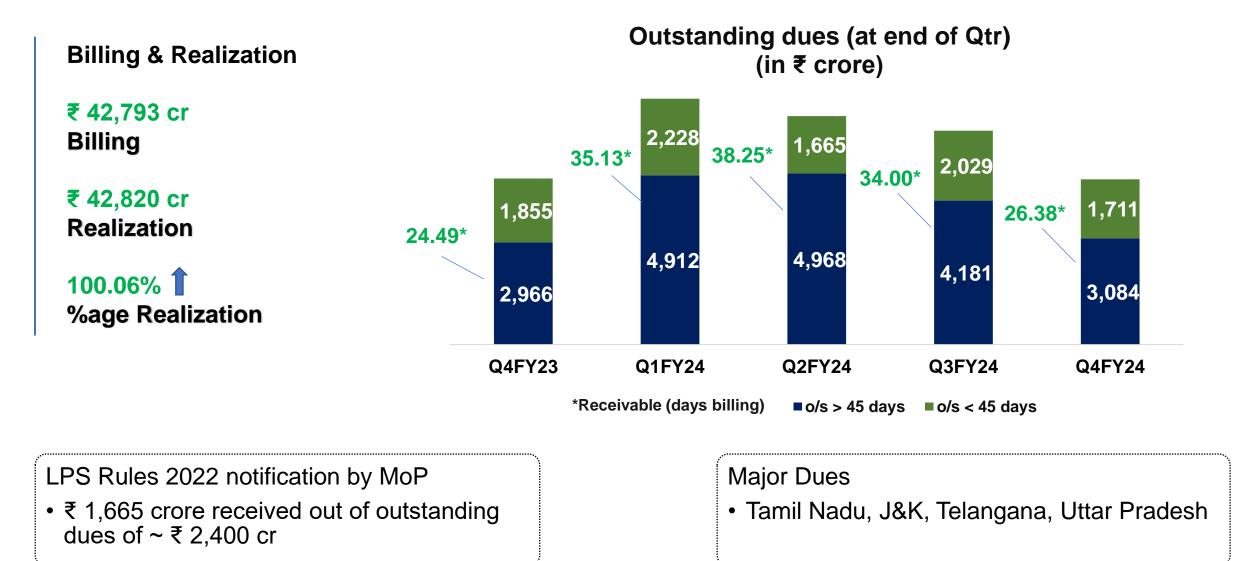
Upcoming Services

ILD connectivity

- With neighbouring countries Nepal, Bhutan, Bangladesh, and Myanmar.
- Permission received for operation of International Gateway at Muzaffarpur for providing ILD Connectivity to Nepal
- Permission for operation of International Long Distance (ILD) Gateway at Behrampur received from DoT
- MoU signed with Govt. of Meghalaya for strengthening of Telecom connectivity in the state of Meghalaya

Commercial Performance

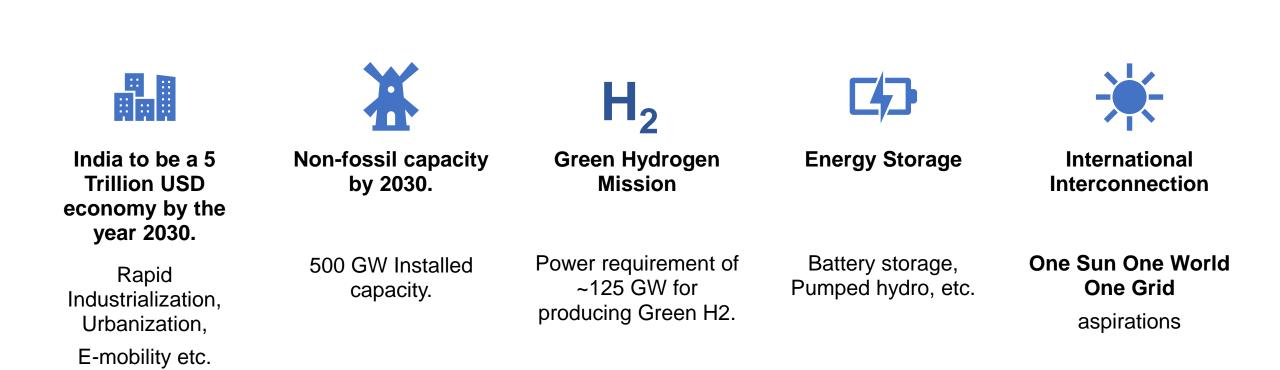




Sectoral Outlook



Growth Drivers



Business Outlook 2032

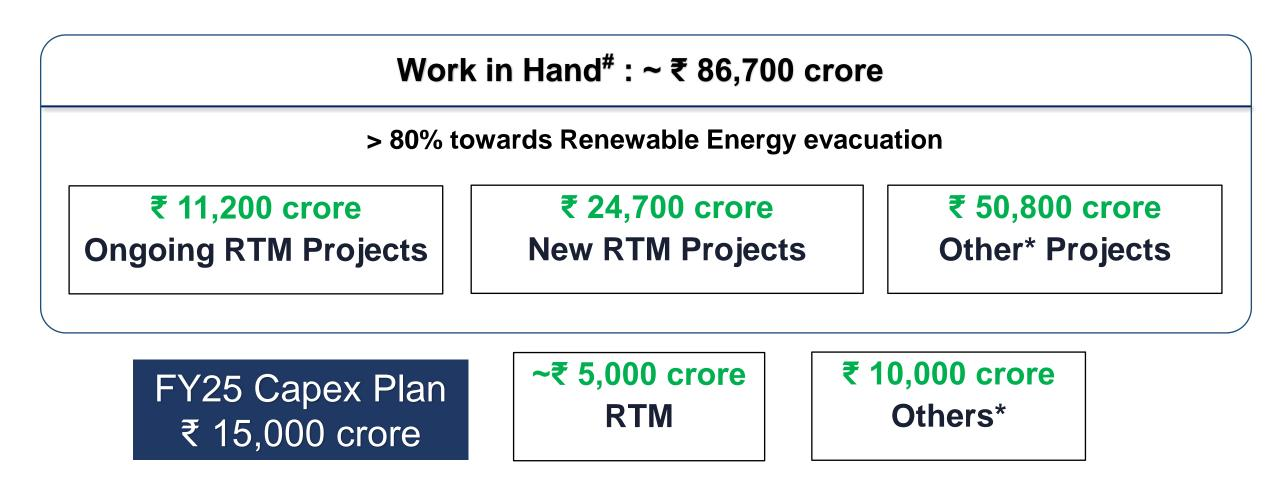


Business segment	Subhead	Estimated Capex
Transmission Business	Inter State	₹ 1,36,000
	Intra State	₹ 37,000
	Cross Border	₹ 10,000
	International projects	₹ 7,500
	Subtotal Transmission	₹ 1,90,500
Other Business	Solar generation	₹ 1,000
	Smart Metering Infrastructure	₹ 15,000
	Data Centre Business	₹ 1,000
	Subtotal Other Businesses	₹ 17,000
Estimated Outlay upto y	vear 2032	₹ 2,07,500

Work in Hand



Leading Energy Transition for a Sustainable Future



as on 01.05.2024 * Incl TBCB 27

Sustainability Aspirations



...towards a Greener Tomorrow



Net Water 50% **Positive Electricity** organization consumption from renewable sources by by 2025 2030 **Zero Waste to Net Zero** Landfill status by **2047** by 2030

Awards & Accolades



V Platts Global Energy Award	"Corporate Impact - Targeted Programme" category
International CSR Excellence 2023 & CSR World Leader 2023	Only PSU from India to be honoured with this International Recognition
ATD Best Awards 2024 "	Recognized among elite organizations worldwide in field of learning and Development.
Brandon Hall Group Human Capital Management Award 2023	Category of Best Advance in competencies and Skill Development.
SKOCH Gold Award 2023	Pugalur Thrissur 2000 MW Voltage Source Converter HVDC System





IS6F

India Smart Grid Forum

"Certificate of Excellence in Learning and Development" at SHRM HR Excellence Awards.

Diamond Award

Gold Award

"Smart Technology - Electricity Transmission",

INNOVATION AWARDS 2024

"Adoption of Artificial Intelligence, Machine Learning and Robotic Solutions - Utility.



Thank You



For any query email id : <u>investors@powergrid.in</u>